







# GOOD SOUND IS OUR HERITAGE

Our family history reaches far back into the past, yet at the same time our modern development center is perfectly set up for the future. In Weilrod near Frankfurt, in the middle of the Taunus Mountains, we combine innovative technologies, premium quality and a wide range of models and designs – creating unique sound experiences in your home, in both music and home cinema.

# SERVICE IS CLOSE TO OUR HEART

After production, every loudspeaker is put through its paces before being sent out into the world. Should something still go wrong, our service department is always quick to help. And we stand by the durability of our products – we can repair almost all of our models ever produced.







# WE SAY HELLO!

Our loudspeakers have personality – just like each of our employees, who have made our company so special for so many years. Get to know some of the faces of our Canton family.

# HEAD OF THE SOUND FAMILY

Since 1972 we have been inviting people to bring the best sound into their own homes with our products. From the outset this sound-based company has been family owned. Founder Günther Seitz and his son and Managing Partner Achim Seitz are making sure Canton will remain a family business into the future.

"Always being able to offer our customers the best service and rapid assistance – that's my priority."

Lukas Reiter Head of Service at Canton



# WITH TRADITION INTO THE FUTURE

Frank Göbl and his team use state-of-the-art technology and high-quality materials to hone the perfect sound. From the first computer simulation to the final surface finish, we are always looking for ways to match the music and your home even more closely. One of our recent technical innovations is the wave surround.





"Every day the international Canton team grows closer together. And every day we are delighted to bring people from all over the world closer to the Canton sound."

Anca Fernengel Export Manager at Canton




"Since day 1 the Canton family has stood for quality. The high standards we set for ourselves do not just apply to our products but also to our communication with our retailers."

Thomas Valder Senior Sales Manager and 18 years at Canton










SMART HOME CINEMA

VERSATILE

QUICK TO CONNECT

EASY TO USE













### Smart Vento 9

With 600 watt music output each, the Smart Vento 9 as a top of the range, active floorstanding loudspeaker has everything the heart of hi-fi enthusiasts desires: Modern features include wireless music transmission between Master and Slave with internal 24 bit signal processing, virtual surround sound and the opportunity of wireless extension to create a 4.0 set with the Smart Vento 9, Smart Vento 3 or Smart Soundbox 3 as rear loudspeakers. The ability to use the remote control to adjust settings such as distance, volume, equalizer, sleep timer and more, makes the Smart Vento 9 into the intelligent sound hero of any living room.

- Multi-channel sound formats: Dolby Audio™, DTS® Digital Surround™
- Transmission in CD quality via Bluetooth® wireless technology with Qualcomm $^{\text{@}}$  apt-X $^{\text{TM}}$
- Multiple connection options: XLR (balanced), line, USB input with XMOS® technology, coaxial and optical digital input
- With Smart Connect 5.1 or Smart Amp 5.1, which will be available from 2019, the loudspeakers become suitable for multiroom use, gain four additional HDMI® inputs and process 3D multi-channel sound formats

### Smart Vento 9

Active floorstanding loudspeaker with wireless signal transmission

Music output

600 watt per loudspeaker

 $W \times H \times D$ 

24.7 x 110 x 34 cm 24.7" x 43.3" x 13.4"  $28.7 \times 110 \times 38$  cm with base 11.3"x 43.3"x 14.9" with base

27 kg (pc)

HG HG

# Smart Vento 3

The compact active loudspeakers Smart Vento 3 with wireless connection between Master and Slave offer the same high quality functions as their big sister Smart Vento 9 – each with 350 watt music output. The multiple connection options and the wireless signal transmission make the smaller Smart Vento 3 the perfect loudspeaker set for a networked home, either as part of a home cinema setup or as a compact stereo system.

- Multi-channel sound formats: Dolby Audio<sup>™</sup>, DTS<sup>®</sup> Digital Surround<sup>™</sup>
- Transmission in CD quality via Bluetooth® wireless technology with Qualcomm® apt-X<sup>TM</sup>
- Multiple connection options: XLR (balanced), line, USB input with XMOS® technology, coaxial and optical digital input
- With Smart Connect 5.1 or Smart Amp 5.1, which will be available from 2019, the loudspeakers become suitable for multiroom use, gain four additional HDMI® inputs and process 3D multi-channel sound formats

### Smart Vento 3

Active compact loudspeaker with wireless signal transmission

Music output

350 watt per loudspeaker

 $W \times H \times D$ 

 $22 \times 40 \times 30 \text{ cm}$ 8.7" x 15.7" x 11.8"

9.1 kg (pc)

### **DOLBY** AUDIO





Black fabric arill









### **DOLBY** AUDIO





Black fabric arill











### Smart Soundbar 10

The high performance Smart Soundbar 10 with integrated Dolby Atmos® brings intensive 3D home cinema sound into the living room. To ensure the full cinematic experience, the compact Smart Soundbar 10 also offers two Dolby Atmos® enabled loudspeakers, which send the sound upwards for a virtual room sound. Thanks to Chromecast built-in and Spotify Connect they can also be easily integrated into a multi-room setup and connected with other loudspeakers of the Smart series. For example, the Smart Soundbar 10 can be set up wirelessly with two Smart Soundbox 3 speakers as rear loudspeakers and a Smart Sub 8 as subwoofer.

- Multi-channel sound formats: Dolby Atmos®, DTS-HD®
- Virtual surround sound via Dolby Audio™ technology
- Connections: 3 x HDMI® in (3D, 4K, HDR), 1x Out (ARC), optical, coax digital, analogue, SUB out, LAN
- Wireless transmission to other loudspeakers of the Smart series
- Canton Smart remote control included
- HDF cabinet with integrated wallmount
- Touch panel on the top for fast operation
- On-screen display (OSD) available on your TV



**DOLBY** ATMOS



### Smart Soundbar 10

Multi-room Soundbar with Dolby Atmos®

300 watt

 $W \times H \times D$ 

99 x 7 x 10 cm 38.9" x 2.7" x 3.9"

5.24 kg

### Color 00













□ Chromecast built-in





### Smart Soundbar 9

With the compact Smart Soundbar 9 not only can you take your television sound to a whole new level with 300 watt system output, but the loudspeaker can also be integrated into a multi-room setup: Thanks to Chromecast built-in and Spotify Connect the music can be streamed with ease on the Smart Soundbar 9 and controlled as a multi-room loudspeaker using the Google Home app. In addition, the Smart Soundbar 9 can also be set up wirelessly, for example, with two Smart Soundbox 3 speakers as rear loudspeakers and a Smart Sub 8 as a subwoofer – for a breathtaking home cinema experience.

- Multi-channel sound formats via Dolby Audio<sup>™</sup>, DTS® Digital Surround<sup>™</sup>
- Virtual surround sound via DTS TruSurround® Post Processing
- Wireless transmission to other loudspeakers of the Smart series
- Connections: 3 x HDMI® in (3D, 4K, HDR), 1x Out (ARC), optical, coax digital, analogue, SUB out, LAN
- Canton Smart remote control included
- HDF cabinet with integrated wallmount
- On-screen display (OSD) available on your TV





Smo	ırt Soundbar 9
Principle	
Mı	ılti-room Soundbar
Music outpu	ıt
	300 watt
WxHxD	
	89 x 7 x 10 cm 35" x 2.7" x 3.9"
Weight	
	5.1 kg
Color	

### Smart Sub 8

The Smart Sub 8 supplies the bass foundation in the multi-room setup of the new Smart family: The compact downfire subwoofer in cube form can be connected easily and wirelessly with all products of the Smart series. The 200 watt digital amplifier with 8 inch chassis conjures up deep tones for any music and home cinema enjoyment. For example, it can amplify the bass foundation of the Smart Soundbar 9 or Smart Soundbar 10 – for even more shivers down your spine.





### **DOLBY** AUDIO







Silver lacquer, Silver glass Silver metal grill



Black lacquer, Black glass Black metal grill





₷ Chromecast built-in



Silver lacquer semi-glos



Black lacquer semi-glo



14 15







### Smart Soundbox 3

Chromecast built-in, Spotify Connect and controllable via Wi-Fi® using the Google Home app – these are the key features of the multi-room loudspeaker Smart Soundbox 3. With a system output of 120 watt and versatile connection and use options, the active smart loudspeaker is a great choice for any room – on its own, stereo with another Smart Soundbox 3 or as part of a larger set.

- Touch panel with buttons for Volume, Play/Pause and quick saving and loading of your favorite playlist
- Additional LAN connection at the back for an even more stable connection with the home network
- Further connection options: Integrated Bluetooth® wireless technology and AUX-In on the back
- From HighRes audio to MP3 compatible with all current music formats and streaming services supported by Chromecast built-in
- The loudspeaker can be fully controlled using the touch panel and the Google Home app with no remote control
- The Smart Soundbox 3 can be operated via the Canton Smart remote control (available separately)

0	iair cconabox c
Principle	
Mυ	lti-room loudspeaker
Music out	put
	120 watt
WxHx	D
	12 x 21 x 12 cm
	$4.7'' \times 8.3'' \times 4.7''$

Smart Soundbox 3

Color



White lacquer semi-gloss White metal grill



Black lacquer semi-gloss Black metal grill



2 kg



₷ Chromecast built-in

### Smart Connect 5.1

The Smart Connect 5.1 is the intelligent heart of a multi-room setup and acts as an interface to integrate devices such as your Smart Vento 9 and Smart Vento 3 into the multi-room network. The wireless 6-channel preamplifier with Dolby Atmos® and four HDMI® inputs (3D, 4K, HDR) can send lossless sound signals from any source directly and to all Smart products − including Chromecast built-in and decoders for multi-channel sound formats such as Dolby Atmos®, DTS-HD® and virtual surround sound via Dolby Audio™ technology.



Available in 2019!

#### Smart Connect 5.1

Principle

Wireless 6-channel preamplifier

Connections

4x HDMI® inputs, optical, coax digital, analog, SUB out, LAN, 6x analog outputs, 6x wireless outputs

WxHxD

24.5 x 4.5 x 14 cm 9.6" x 1.8" x 5.1"

Color



Smart Amp 5.1

The Smart Amp 5.1 is the link between passive, cable-based loudspeakers and the smart world of streaming: With the high performance 5.1-multi-room AV amplifier that supports all multi-channel formats, five passive loudspeakers and a subwoofer can all be classically connected with ease. In addition, the amplifier offers the option of using the built-in Dolby Atmos® to wirelessly connect an additional four loudspeakers from the Smart series. The Smart Amp 5.1 is a smart, unobtrusive AV amplifier solution with four HDMI® inputs (3D, 4K, HDR) that can replace big, heavy amplifiers in an age of minimalist living rooms. With Chromecast built-in, the amplifier also connects to other loudspeakers in the multi-room network.



### Smart Amp 5.1

Principle

Wireless 6-channel AV amplifier

Music output

600 watt

Connections

4x HDMI® inputs, optical, coax digital, analog, SUB out, LAN, 6x speaker outputs, 6x wireless outputs

 $W \times H \times D$ 

24.5 x 9.5 x 14 cm 9.6" x 3.7" x 5.5"

Color

**DOLBY** ATMOS



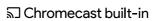




Black lacquer anodized semi-gloss Black glass







**DOLBY** ATMOS







Black lacquer anodized semi-gloss Black glass

**Bluetooth** 



₷ Chromecast built-in

18









# MUSICBOX

The world of music has changed drastically with MP3s and downloads. Nevertheless, the same rules still apply for speakers: when it comes to good, it all depends on the technology.

Our portable Bluetooth® speakers unify state-of-the-art technology with ease
of use and elegant design. The deliver that irreplicable Canton sound when and wherever

- Bluetooth® standard 4.0





musicbox S

WxHxD

 $24.5 \times 14 \times 5.5 \text{ cm}$ 9.7" x 5.5" x 2.2"

musicbox XS

 $W \times H \times D$ 

 $18.5 \times 5.5 \times 6.3$  cm 7.3" x 2.2" x 2.5"







anodized semi-gloss Black metal grill











# HIFI

# Let the music touch your heart

Every living room deserves good sound – and the right loudspeakers for your own four walls can fill any room with fantastic sound.

Whether you tend to look for purist classics or the functions of modern digital wonders – we have the perfect loudspeaker for your home.









# VENTO .2

the Vento .2 series also offers a new look with modern screw-free diamond-cut aluminum rings. In the bass areas, the large freestanding loudspeakers boast a double cone membrane with a continuous surface, which works together with the larger cabinet size and a more powerful version of the curved form to give an even greater and more detailed sound.

- Ceramic tweeter system
- Titanium woofers and midrange speakers
- Wave-surround technology
- Screw-free, diamond-cut

- Conical black spacers
- New and modern base construction with elegant bevels
- Fabric cover with magnetic

- High gloss cabinet surface
- Matching speaker stand: LS 850.3
- Suitable Dolby Atmos® AR-800











Vento 896.2 DC

 $W \times H \times D$ 

28.7 x 110 x 38 cm 11.3" x 43.3" x 14.9"

Vento 886.2 DC  $W \times H \times D$ 

26 x 102.5 x 34 cm 10.2" x 40.3" x 13.4"

Color

Vento 876.2 DC

 $W \times H \times D$  $23.5 \times 95 \times 31 \text{ cm}$ 9.2" x 37.4" x 12.2"

Color

 $W \times H \times D$ 

 $22 \times 36 \times 30 \text{ cm}$ 8.7" x 14.2" x 11.8"

Color

 $W \times H \times D$  $19.5 \times 30 \times 27$  cm

7.7" x 11.8" x 10.6"

Color





**DOLBY** ATMOS°

Subwoofer (recommendation)



Vento 866.2 Center

WxHxD

 $60 \times 20 \times 35$  cm 23.6" x 7.9" x 13.8"

Color

Vento 816.2 OnWall

 $19.5 \times 30 \times 9 \text{ cm}$ 7.7" x 11.8" x 3.5"

WxHxD

Color

AR-800

 $W \times H \times D$ 

19.5 x 27 x 14.5 cm 7.7" x 10.6" x 5.7"

Color

SUB 1500 R

 $W \times H \times D$ 

 $38 \times 50.5 \times 46 \text{ cm}$ 15" x 19.9" x 18.1"



White lacquer "high gloss" Black fabric grill





Cherry veneer "high gloss' Black fabric grill









# CHRONO SL.2

The new Chrono SL .2 has been given an even cleaner look thanks to its screw-free, diamond-cut aluminum rings: In combination with elaborately finish of the lacquered surfaces, the loudspeakers of this series are cut from the same cloth. The freestanding loudspeakers In addition, they generate more volume thanks to the greater depth of their cabinet.

- midrange speakers

- Bi-wiring terminal
- Fabric cover with magnetic fastening

- High gloss cabinet surface
- Matching speaker stand: LS 650
- Suitable Dolby Atmos® enabled loudspeaker: AR-500



 $W \times H \times D$ 

 $27 \times 105 \times 34 \text{ cm}$ 10.6" x 41.3" x 13.4"

Color

WxHxD

 $25 \times 100 \times 31 \text{ cm}$ 9.8" x 39.4" x 12.2"

Color HG HG

 $W \times H \times D$ 19 x 36 x 27 cm 7.5" x 14.2" x 10.6"

Color

 $W \times H \times D$  $17 \times 29.5 \times 26 \text{ cm}$ 6.7" x 7.7" x 10.2"

Color

 $50 \times 17 \times 27 \text{ cm}$ 19.7" x 6.7" x 10.6"

Color

 $W \times H \times D$ 





**DOLBY** ATMOS

Subwoofer (recommendation)



Chrono SL 516.2 OnWall

 $W \times H \times D$ 

17 x 29.5 x 9 cm 6.7" x 11.6" x 3.5"

Color

AR-500

 $17 \times 26 \times 14.5$  cm 6.7" x 10.2" x 5.7"

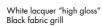
Color

SUB 1500 R

 $W \times H \times D$ 

 $38 \times 50.5 \times 46 \text{ cm}$ 15" x 19.9" x 18.1"







Black lacquer "high gloss" Black fabric grill







# CHRONO

The new Chrono series features the high quality titanium chassis from the Vento series in the midrange and bass area. The bass area of the freestanding loudspeakers Chrono 90 and Chrono 80 also use a new double cone membrane with continuous surface. The cabinets of the freestanding loudspeakers are now deeper; the large freestanding loudspeaker Chrono 90 in the new Chrono series has room for a larger bass chassis with a diameter of 200 mm. The flat base construction with rear-facing bass reflex opening makes the whole thing look like a new type of loudspeaker.

- midrange speakers
- Wave-surround technology
- Removable fabric cover
- Massive baffle in high gloss
- quality structured foil in black
- Black, screw-free loudspeaker rings Matching speaker stand:
  - enabled loudspeaker: AR-400



Chrono 90 WxHxD

> $27 \times 105 \times 34 \text{ cm}$ 10.6" x 41.3" x 13.4"

Color

Chrono 80 WxHxD

 $25 \times 100 \times 30 \text{ cm}$ 9.8" x 39.4" x 11.8"

Color HG HG Chrono 70

 $W \times H \times D$  $25 \times 95 \times 28 \text{ cm}$ 9.8" x 37.4" x 11"

Color

Chrono 30  $W \times H \times D$ 

 $19 \times 36 \times 27 \text{ cm}$ 7.5" x 14.2" x 10.6"

Color

Chrono 20 WxHxD

 $17 \times 29.5 \times 26$  cm 6.7" x 11.6" x 10.2"

Color





**DOLBY** ATMOS

Subwoofer (recommendation)



Chrono 50 Center

 $50 \times 17 \times 27 \text{ cm}$ 19.7" x 6.7" x 10.6"

Color

Chrono 10 OnWall

 $W \times H \times D$  $17 \times 29.5 \times 9 \text{ cm}$ 6.7" x 11.6" x 3.5"

Color

AR-400

 $17 \times 26 \times 14.5 \text{ cm}$ 6.7" x 10.2" x 5.7"

Color

SUB 10.4

 $W \times H \times D$ 

 $27.5 \times 38.2 \times 42 \text{ cm}$ 10.8" x 15" x 16.5"



White lacquer "high gloss" Black fabric grill



Black lacquer "high gloss" Black fabric grill







# **ERGO**

Anyone looking for that classic hi-fi sound will find exactly what they want with the Ergo series. The timeless design with premium real-wood veneer, the metal grill front covers, the rounded cabinet corners typical of Ergo, and the classic chassis arrangement: tweeters and midrange at the top and massive bass at the bottom with bass reflex pipe facing out to the front.

- midrange speakers

- Bi-wiring terminal
- Metal grill front cover, removable
- Matching speaker stand: LS 650



 $W \times H \times D$ 

 $23 \times 105 \times 30.5 \text{ cm}$ 9.1" x 41.3" x 12"  $W \times H \times D$ 

 $21.5 \times 95 \times 28.5 \text{ cm}$ 8.5" x 37.4" x 11.2"

Color

WxHxD

 $20.5 \times 34 \times 27.5$  cm 8.1" x 13.4" x 10.8"

Color

 $W \times H \times D$ 

 $53 \times 20.5 \times 28.5 \text{ cm}$ 20.9" x 8.1" x 11.2"

Color



SUB 650

 $W \times H \times D$ 

36 x 48 x 50 cm 14.2" x 18.9" x 19.7"







Wenge veneer Black metal grill



Black ash veneer Black metal grill







# GLE 496.2 BT

Made for music and film pleasure: The high quality stereo active loudspeaker set with Bluetooth® wireless technology and integrated virtual surround sound with HDMI® technology is a genuine all-rounder for the living room: Thanks to its integrated amplifier, the GLE 496.2 BT is a compact solution and can be connected directly to the television. The set guarantees optimal speech intelligibility, an impressive spatial presence and powerful bass tones.

- 300 watt system output
- Master/slave principle
- Aluminium bass/midrange system
- No separate AV receiver required
- Aluminium-manganese tweeter system
- 3-way bass reflex system
- 3 HDMl inputs (with 3D, 4K), 1 HDMl output (with ARC)
- Optical and coaxial digital input, analogue cinch input
- Bluetooth® standard 3.0
- Loss-free transmission in CD quality via Qualcomm<sup>®</sup> aptX<sup>™</sup> technology



GLE 496.2 BT

Principle

3-way, bass reflex

Nominal/Music output

300 watt

Frequency range

22...30,000 Hz

Crossover frequency

300/3.200 Hz

 $W \times H \times D$ 

27 x 106 x 31 cm 10.7" x 42" x 12.2"

Weight

41 kg (Set)

Color







Black ash decor Black lacquer Black fabric grill



Makassar vinyl de Black lacquer Black fabric grill







# GLE.2

The external feature of the latest GLE.2 series is the new aluminium-manganese tweeter system, which is integrated in the matt varnished, 0.9" strong baffle. The combination of the sophisticated wave guide, new membrane material and appropriate crossover network The optical highlight is the bi-color design in Black-Macassar. This all makes our GLE series one of Europe's bestselling loudspeaker series.

- Polycarbonate speaker baskets
- Removable fabric cover
- Cabinet in vinyl decor
- Matching speaker stand: LS 660
- AR-400



GLE 417.2 OnWall	GLE 416.2 OnWall	GLE 416.2 Pro	AR-400	SUB 8.4
WxHxD	WxHxD	WxHxD	WxHxD	WxHxD
$17 \times 52 \times 8.5$ cm $6.7'' \times 20.5'' \times 3.3''$	17 x 29.5 x 10 cm 6.7" x 11.6" x 3.9"	17 x 29.5 x 10 cm 6.7" x 11.6" x 5.7"	17 x 26 x 14.5 cm 6.7" x 10.2" x 5.7"	27.5 x 38.2 x 42 cm 10.8" x 15.1" x 16.5"
Color	Color	Color	Color	Color







Black lacquer Black fabric grill



White lacquer Black fabric grill









With its stylish oval cabinet shape, our CD series is extremely elegant. The slim appearance and high quality surfaces in brushed aluminum or "high-gloss" lacquer round off the modern, timeless look. Behind the neutral front cover in matching body color there is Canton technology with aluminum loudspeaker equipment. The freestanding loudspeakers also thrill listeners with a surprisingly powerful bass reproduction and do not require an additional subwoofer.

- Elegant column shape
- Timeless design
- High-quality aluminum cabinets
- Aluminum midrange-bass system
- Aluminum-manganese tweeter system
- Metal grill front cover
- Center speaker incl. wall mount
- Unobtrusive cabling in the base of the freestanding loudspeaker
- Small speaker incl. wall moun
- Matching speaker stands: LS 250.2, LS 90.2



CD 290.3 WxHxD

> 14 x 105 x 10 cm 5.5" x 42.3" x 3.9"

Color

WxHxD

43 x 14 x 10 cm 16.9" x 5.5" x 3.9"

Color

CD 220.3 WxHxD

> 14 x 21.5 x 10 cm 5.5" x 8.5" x 3.9"

> > Subwoofer (recommendation)



SUB 601

W×H×D 27 x 33.3 x 29.5 cm 10.6" x 13.1" x 11.6"

Color

(HG)



White lacquer "high gloss" White metal grill



Silver anodised aluminum Silver metal grill



Black anodised aluminum Black metal grill







# SUBWOOFER

Our powerful, active subwoofers all follow the bass reflex principle and ensure a solid bass foundation in a compact design. Generous reverberation systems with aluminum or titanium speaker membranes combined with 3rd generation wave surround technology ensure precise mechanical performance. The room compensation technology, integrated in the larger models, allows the speakers to be adjusted to suit the acoustics of the room.

- Long throw woofer
- Dual compound aluminum
- Down-firing bass reflex system

- Compact, timeless cube design
- ASF 75 SC with wall mount
- Pro SUB 180: Passive subwoofer for shops, restaurants and bars



SUB 601

SUB 1500 R

WxHxD

 $38 \times 50.5 \times 46 \text{ cm}$ 15" x 19.9" x 18.1"

 $W \times H \times D$ 

27 x 33.3 x 29.5 cm 10.6" x 13.1" x 11.6"

Color

SUB 650

 $W \times H \times D$ 

 $36 \times 48 \times 50$  cm 14.2" x 18.9" x 19.7"



SUB 12.4

 $36 \times 47.5 \times 50 \text{ cm}$ 

14.2" x 18.1" x 19.7"

 $W \times H \times D$ 



SUB 10.4

32 x 43.5 x 45.5 cm

12.6" x 17.1" x 17.9"

WxHxD

Color



SUB 8.4

27.5 x 38 x 42 cm

10.8" x 15.1" x 16.5"

Pro SUB 180 ASF 75 SC

 $W \times H \times D$  $18 \times 38 \times 40 \text{ cm}$ 

43 x 15.5 x 41 cm 7.1" x 14.9" x 15.7" 16.9" x 6.1" x 16.1"

 $W \times H \times D$ 



White lacquer "high gloss" Black fabric grill



Black lacquer "high gloss" Black fabric grill



SUB 12.4, 10.4, 8.4: White vinyl decor White lacquer semi-gloss Black fabric grill



SUB 12.4, 10.4, 8.4: Black vinyl decor Black lacquer semi-gloss Black fabric grill









# TV-SOUNDSYSTEM

It's hard to imagine a modern flatscreen TV without good speaker system. Our TV-Soundsystem range provides that perfect movie theater feeling along with excellent sound for music, all with minimal connection efforts. In addition to digital and analogue connections, all systems are equipped with Bluetooth® wireless technology and Qualcomm® aptX™ technology for the best possible wireless connection quality.

- Virtual 5.1 cinema experience
- remote control
- Qualcomm<sup>®</sup> aptX<sup>™</sup> technology
- Sounddecks with integrated
- Soundbars with integrated
- High-quality HDF cabinets

• DM 90.3 with HDMI®

## HDMI,







DM 75



DM 90.3

WxHxD

90 x 16 x 31.8 cm 35.4" x 6.2" x 12.5"



DM 100

 $W \times H \times D$ 100 x 6.95 x 33 cm

Color

72.5 x 6.95 x 32 cm 39.4" x 2.7" x 13" 28.5" x 2.7" x 12.6"

 $W \times H \times D$ 

DM 60 WxHxD

> 55 x 6.8 x 30 cm 21.7" x 2.7" x 11.8"





DM 5

 $W \times H \times D$ 


55 x 6.4 x 9 cm 21.7" x 2.5" x 3.5"

**Bluetooth** 

Qualcomm<sup>®</sup> aptX<sup>™</sup>









Silver lacquer, Silver glass Silver metal grill











# 5.1 MOVIE

The ideal home cinema has six speakers: two front, two back, one center and a powerful active subwoofer. Whether it's a high-end system with two floorstanding speakers in the front, or a compact set like Movie 75 for smaller rooms: our wide range of surround solutions offers the right match for every need.

- Powerful active subwoofers
- Various home cinema systems for different room sizes
- Aluminum or polycarbonate
- Metal grill front cover
- surround speakers included
- Matching speaker stands: LS 90.2, LS 250.2



 $W \times H \times D$ 







#### Movie 2050.3

 $W \times H \times D$ 

Front: 14.1 x 105 x 10.1 cm 5.5" x 41.3" x 3.9"

Center: 40 x 14.1 x 10.1 cm 15.7" x 5.5" x 3.9"

Surround: 14.1 x 21.4 x 10.1 cm 5.5" x 8.4" x 3.9"

Subwoofer: 27 x 33.1 x 29.5 cm 10.6" x 13" x 11.6"

### Movie 365

 $W \times H \times D$ 

Front:

Center:

Surround:

Subwoofer:

Front: 10.8 x 29 x 12.1 cm 4.3" x 11.4" x 4.8"

Center: 29 x 10.8 x 12.1 cm 11.4" x 4.3" x 4.8"

Surround: 10.8 x 29 x 12.1 cm 4.3" x 11.4" x 4.8"

Subwoofer: 24 x 41 x 42 cm 9.5" x 15.9" x 16.5"

### Movie 265

 $W \times H \times D$ 

Front: 8.9 x 19.6 x 10.6 cm 3.5" x 7.7" x 4.2"

Center: 19.6 x 8.9 x 10.6 cm 7.7" x 4.2" x 3.5"

Surround: 8.9 x 19.6 x 10.6 cm 3.5" x 7.7" x 4.2"

Subwoofer: 24 x 41 x 42 cm 9.5" x 15.9" x 16.5"

Movie 165

 $W \times H \times D$ 

10.8 x 16 x 12.1 cm 4.3" x 6.3" x 4.8"

Center: 29 x 10.8 x 12.1 cm 11.4" x 10.8" x 4.8"

Surround: 10.8 x 16 x 12.1 cm 4.3" x 6.3" x 4.8"

Subwoofer: 24 x 41 x 42 cm 9.5" x 15.9" x 16.5"











Movie 2005.3

14.1 x 21.4 x 10.1 cm

5.5" x 8.4" x 3.9"

40 x 14.1 x 10.1 cm

15.7" x 4.2" x 8.3"

14.1 x 21.4 x 10.1 cm

5.5" x 8.4" x 3.9"

27 x 33.1 x 29.5 cm

10.6" x 13" x 11.6"



#### Movie 135

 $W \times H \times D$ 

Front:  $8.9 \times 11.6 \times 10.6 \text{ cm}$ 3.5" x 4.6" x 4.2"

Center: 19.6 x 8.9 x 10.6 cm 7.7" x 3.5" x 4.2"

Surround: 8.9 x 11.6 x 10.6 cm 3.5" x 4.6" x 4.2"

Subwoofer: 24 x 41 x 42 cm 9.5" x 15.9" x 16.7"

#### Movie 95

 $W \times H \times D$ 

Front:  $8.9 \times 9 \times 10.6 \text{ cm}$ 3.5" x 3.5" x 4.2"

Center: 19.6 x 8.9 x 10.6 cm 7.7" x 3.5" x 4.2"

Surround: 8.9 x 9 x 10.6 cm 3.5" x 3.5" x 4.2"

Subwoofer: 24 x 41 x 42 cm 9.5" x 15.9" x 16.7"

#### Movie 75

 $W \times H \times D$ 

Front:  $8.9 \times 9 \times 10.6 \text{ cm}$ 3.5" x 3.5" x 4.2"

Center: 19.6 x 8.9 x 10.6 cm 7.7" x 3.5" x 4.2"

Surround: 8.9 x 9 x 10.6 cm 3.5" x 3.5" x 4.2"

Subwoofer: 23 x 38 x 42 cm 9.1" x 14.2" x 15.8"









White lacquer semi-gloss White metal grill



Silver lacquer semi-gloss Silver metal grill



Black lacquer semi-gloss Black metal grill



Black lacquer anodized Black metal grill





# 403 SERIES

Entry level series

Baffle with broad, white edge
Membrane material: Polypropylene
Swivel soft-dome tweeters



# 805 SERIES

Mid-range series

Metal grill with discreet, white edges

Membrane material: Aluminum

Swivel aluminum tweeter system



# 809 SERIES

Premium series

Metal grill with discreet white edges

Membrane material: Ceramic

Swivel ceramic tweeter system

Difference between the 809 and 909 series: same specs, different metal grill

# 909 SERIES

Premium series Metal grill, frameless Membrane material: Ceramic Swivel ceramic tweeter system













Designed for audio purists, the models of the 403 series are an excellent introduction to the world of Canton speakers. Its solid technology with a swivel mount soft dome tweeter allows the sound to be adapted to fit the environment. The long-throw polypropylene woofer system ensures high-volume durability.

- Swivel mount soft dome tweeter
- Polypropylene cone membrane
- Adjustable level
- Baffle with a wide white edge
- Removable metal grill with Canton logo
- InCeiling 463 DT: single stereo, dual dome tweeter







InWall 483	InWall 443	InWall 443 LCR
WxHxD	WxHxD	$W \times H \times D$
26.8 x 37.2 x 11.4 cm 10.5" x 14.6" x 4.5"	18.3 x 26.4 x 7.6 cm 7.2" x 10.4" x 3"	$18.3 \times 39.3 \times 7.6 \text{ cm}$ $7.2'' \times 15.5'' \times 3''$
Installation size	Installation size	Installation size
24 x 34.5 cm 9.4" x 13.6"	15.5 x 23.5 cm 6.1" x 9.2"	15.5 x 36.5 cm 6.1" x 14.4
Installation depth	Installation depth	Installation depth
10.5 cm / 4.1"	6.7 cm / 2.6"	6.7 cm / 2.6°
Available accessories	Available accessories	Available accessories
ER 8	ER 4	ER 4 LCF
Color	Color	Color









InCailing 102	InCeiling 463 DT	InCailing 162	InCailing 112
InCeiling 483	inceiling 403 DT	InCeiling 463	InCeiling 443
Diameter (Ø)	Diameter (Ø)	Diameter (Ø)	Diameter (Ø)
28.8 cm / 11.3"	23.8 cm / 9.4"	23.8 cm / 9.4"	20 cm / 7.9
nstallation size (Ø)	Installation size (Ø)	Installation size (Ø)	Installation size (Ø)
26 cm / 10.2"	21 cm / 8.1"	21 cm / 8.3"	17 cm / 6.7
nstallation depth	Installation depth	Installation depth	Installation depth
10 cm / 4"	8.5 cm / 3.3"	8.5 cm / 3.3"	7.3 cm / 2.9
Color	Color	Color	Color









Who can ask for anything more? A metal cover with a discreet frame invisibly held by magnets. An aluminum tweeter with adjustable angle and volume.

A woofer system with aluminum speaker cone and powerful magnetic drive. Those are the ingredients that go into the InWall and InCeiling of the 805 series.

- Swivel mount aluminum tweeter
- Aluminum cone membrane
- Adjustable levels

- Un-framed baffle
- Metal cover with discreet frame
- Front cover with magnetic fastening
- InCeiling 865 DT: single stereo, dual dome tweeter
- InCeiling 845-16: Ceiling speakers with 16 ohm impedance











InWall 885	InWall 865	InWall 845	InWall 845 LCR	InCeiling 845 SQ
WxHxD	WxHxD	WxHxD	WxHxD	$W \times H \times D$
27.5 x 37.9 x 10.2 cm 10.8" x 14.9" x 4"	23.6 x 33 x 9.2 cm 9.3" x 13" x 3.6"	$19 \times 27 \times 7.5$ cm $7.5'' \times 10.6'' \times 3''$	19 x 40 x 7.5 cm 7.5" x 15.6" x 3"	$19 \times 19 \times 8.5$ cm $7.5'' \times 7.5'' \times 3.4''$
Installation size	Installation size	Installation size	Installation size	Installation size (Ø)
23.5 x 34.5 cm 9.2" x 13.6"	20 x 29.5 cm 7.9" x 11.6"	15.5 x 23.5 cm 6.1" x 9.2"	15.5 x 36.5 cm 6.1" x 14.4"	15 cm / 5.9′
Installation depth	Installation depth	Installation depth	Installation depth	Installation depth
9.9 cm / 3.9"	8.5 cm / 3.3"	7 cm / 2.7"	7 cm / 2.7"	7.8 cm / 3'
Available accessories	Available accessories	Available accessories	Available accessories	
ER 8	ER 6	ER 4	ER 4 LCR	
WFB 800	WFB 650			
Color	Color	Color	Color	Color











InCeiling 885	InCeiling 865 DT	InCeiling 865	InCeiling 845	InCeiling 845-16
Diameter (Ø)				
28.5 cm / 11.2"	24.5 cm / 9.6"	24.5 cm / 9.6"	19 cm / 7.5"	19 cm / 7.5"
Installation size (Ø)				
25 cm / 9.8"	21 cm / 8.26"	21 cm / 8.26"	15.5 cm / 6.1"	15.5 cm / 6.1"
Installation depth				
9.5 cm / 3.7"	9 cm / 3.5"	8.6 cm / 3.4"	7.6 cm / 3"	7.6 cm / 3"
Color	Color	Color	Color	Color









prefer the technology of ceramic cones. They combine the look of the 805 series with the technology of our premium models. Used in combination with elements of the 805 series, they can set acoustic highlights in strategic locations while still maintaining an overall uniform design.

- Ceramic cone membrane

- Un-framed baffle
- Front cover with magnetic
- InCeiling 849-16: Ceiling speakers with 16 ohm impedance
- InCeiling 855 T series: Loudspeaker with 100 V/70 V











InWall 889	InWall 869	InWall 849	InWall 849 LCR	InCeiling 889
WxHxD	WxHxD	WxHxD	WxHxD	Diameter (Ø)
27.5 x 37.9 x 10.3 cm 10.8" x 15" x 4"	23.6 x 33 x 9.2 cm 9.3" x 13" x 3.6"	19 x 27 x 7.5 cm 7.5" x 10.6" x 3"	19 x 40 x 7.5 cm 7.5" x 15.8" x 3"	28.5 cm / 11.2"
Installation size	Installation size	Installation size	Installation size	Installation size (Ø)
23.5 x 34.5 cm 9.2" x 13.6"	20 x 29.5 cm 7.9" x 11.6"	15.5 x 23.5 cm 6.1" x 9.2"	15.5 x 36.5 cm 6.1" x 14.4"	25 cm / 9.8"
Installation depth	Installation depth	Installation depth	Installation depth	Installation depth
9.9 cm / 3.9"	8.5 cm / 3.4"	7 cm / 2.7"	7 cm / 2.7"	9.5 cm / 3.8"
Available accessories	Available accessories	Available accessories	Available accessories	
ER 8	ER 6	ER 4	ER 4 LCR	
	WFB 650			
Color	Color	Color	Color	Color









InCeiling 855 T-BC 7



InCeiling	869

24.5 cm / 9.6" Installation size (Ø) 21 cm / 8.3" Installation depth 9 cm / 3.5" Color

InCeiling 849-16

19 cm / 7.5" Installation size (Ø) 15.5 cm / 6.1" Installation depth 7.6 cm / 3"

## InCeiling 855 T

29 cm / 11.4" 29 cm / 11.4" Installation size (Ø) Installation size (Ø) 27 cm / 10.6" 27 cm / 10.6" Installation depth Installation depth 11.5 cm / 4.5" 11.5 cm / 4.5" Color

InCeiling 855 T-BC 15 29 cm / 11.4" Installation size (Ø) 27 cm / 10.6" Installation depth 22.5 cm / 8.9" Color









Like all of our built-in speakers, the models in our 909 series are 2-way systems and round out our spectrum of built-in wall and ceiling speakers. The series boasts reference technology, high-quality ceramic membranes and elegant, un-framed front cover grills.

- Ceramic cone membrane
- Adjustable levels
- Un-framed baffle
- Frameless metal grill
- InCeiling 969 Pro:









 $W \times H \times D$ 

26.3 x 36.7 x 10.3 cm 10.4" x 14.5" x 4"

Installation size

23.5 x 34.5 cm 9.2" x 13.6"

Installation depth

9.6 cm / 13.8" Available accessories

ER 8 WFB 800

#### InWall 969

 $W \times H \times D$ 

22.4 x 31.8 x 9.2 cm 8.8" x 12.5" x 3.6"

 $20 \times 29.5 \text{ cm}$ 7.8" x 11.6"

8.5 cm / 3.4" Available accessories

> ER 6 WFB 650

#### InWall 949

 $W \times H \times D$ 

17.8 x 25.8 x 7.5 cm 7" x 10.2" x 3"

Installation size

 $15.5 \times 23.5 \text{ cm}$ 6.1" x 9.2"

7 cm / 2.7" Available accessories

ER 4

InWall 949 LCR

 $W \times H \times D$ 

17.8 x 38.8 x 7.5 cm 7" x 15.3" x 3"

Installation size

 $15.5 \times 36.5 \text{ cm}$ 6.1" x 14.4"

7 cm / 2.7"

Available accessories

ER 4 LCR

Color









### InCeiling 989

27.3 cm / 10.8"

Installation size (Ø) 25 cm / 9.8"

Installation depth

9.5 cm / 3.8" Color

## InCeiling 969

Installation depth

23.2 cm / 9.1" Installation size (Ø) 21 cm / 8.3"

Color

### InCeiling 949

17.7 cm / 7" Installation size (Ø) 15.5 cm / 6.1"

Installation depth 9 cm / 3.5" 7.6 cm / 3" Color

### InCeiling 969 Pro

23.2 cm / 9.1"

Installation size (Ø) 21 cm / 8.3"

Installation depth 9 cm / 3.5"

Color







# **ATELIER**

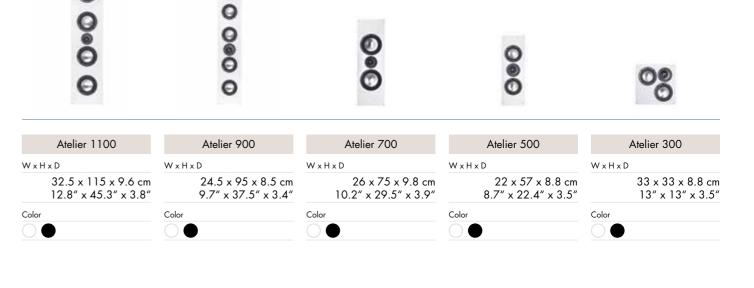
The slim speakers in our Atelier series are only 3.9" deep and have an integrated wall mount, making them perfect for hanging on the wall. If you want to make them even more discreet, you can install them into the wall using the included installation kit.


This makes them even slimmer, with the speakers protruding only 0.8" from the surface of the wall. All you see is the classic white fabric cover with a matter satin white frame.

- Aluminum-manganese tweeter system
- Cone systems with aluminium
   membranes
- Slim cabinet design

- Integrated wall mount for OnWall installation
- Mounting Kit for InWall installation
- Depth: < 3.9"

- Removable decorative frame
- Removable fabric cover









Black semi-gloss Black fabric grill









The active AM 5 is a professional studio monitor, effective PC solution and sophisticated TV loudspeaker in one. The intelligent loudspeaker concept, first class components and meticulous workmanship enable it to provide genuine high-end sound for entry level enthusiasts and professionals alike. It can be used as a Plug&Play solution or adapted to suit individual requirements.

- Aluminum tweeter system
- Neodyn magnet drive
- 80 watts output power
- Symmetric XLR inpu
- Universal cinch inpu
- Switchable high pass filter
- Switchahle input sensitivity
- Switchable sound settings
- Usable with Cantomount AM
   wall mount



#### AM 5

Application: Active monitor

Principle: 2-way, bass reflex system

Duration/Peak output: 80/100 watt

Maximum sound pressure: 97 dB SPL

Frequency range: 50...38,000 Hz

Crossover frequency: 3,000 Hz

Bass chassis: 1 x 4.5", aluminium

Aluminium tweeter chassis:
1 x 1", aluminium

High-pass filter: 50 Hz, 70 Hz, 100 Hz

Treble adjustment: + 2 dB, 0 dB, – 2 dB

Midrange adjustment: 0 dB, -2 dB, -4 dB

Bass adjustment: + 2 dB, 0 dB, - 2 dB SNR: 95 dB

 $W \times H \times D$ 

14 x 24 x 16 cm 5.5" x 9.5" x 6.3"







Black lacquer semi-gloss Black metal grill









# SPECIAL LOUDSPEAKERS

Every loudspeaker has its perfect area of application. Our special loudspeakers have many such areas. Anyone looking for high quality but compact passive loudspeakers for the wall will find the right solution in our Plus series. The robust Pro series is suitable for use ceiling. The CD series is noted for its elegant shapes and high quality aluminium cabinet.

- membrane
- Robust metal grill as front cover
- Compact alternative in

- Pro series: ideal for outdoor use
- universal bracket







Plus XL.3

 $W \times H \times D$ 15 x 23.5 x 15.5 cm 5.9" x 9.3" x 6.1"

Plus X.3

 $W \times H \times D$ 12 x 19.5 x 13 cm 4.7" x 7.7" x 5.1"

Plus MX.3

 $W \times H \times D$ 9 x 11.5 x 10 cm 3.5" x 4.5" x 3.9"





WxHxD  $15 \times 23.5 \times 15.5$  cm 5.9" x 9.3" x 6.1"

Pro XL.3

Pro X.3

 $12 \times 19.5 \times 13 \text{ cm}$ 4.7" x 7.7" x 5.1"



Pro SUB 180

 $18 \times 38 \times 40 \text{ cm}$ 7.1" x 14.9" x 15.7"





White lacquer semi-gloss White metal grill



White lacquer "high-gloss" White metal grill



Black lacquer semi-gloss Black metal grill











Color

# **ACCESSORIES**

A wide selection of loudspeaker stands rounds off the Canton range. Here you can find the right solution for all compact loudspeakers, most center speakers and the satellites of our movie systems, allowing you to position them at will. For all small loudspeakers where a wall mount is not included, an appropriate wall mount from the Cantomount series is available from our accessories range.

# Speaker stands

- Cable hiding solutions
- Adjustable floor spikes
- Plate with mounting holes

## Cantomount

- Stable and solid
- Pivot mount
- Including fixtures





Cantomount AM	Cantomount U
WxHxD	WxHxD
8 x 7.8 x 6.6 cm 3.2" x 3.1" x 2.6"	4.5 x 8 x 10 cm 1.8" x 3.1" x 3.9"
Works with:	Works with:
AM 5	Smart Soundbox 3
	AM 5
	Plus XL.3
	Pro XL.3
Color	Color
	$\bigcirc$ $lacktriangle$



# CAR HI-FI – CANTON SOUND SYSTEM FOR ŠKODA KODIAQ, KAROQ, SUPERB AND OCTAVIA

In close collaboration with ŠKODA we have developed a premium sound system that is available as an optional feature for the models ŠKODA Kodiaq, Karoq, Superb and Octavia. Each system is adapted to suit the individual vehicle model.

The Canton sound systems for ŠKODA combine active noise reduction technology with premium virtual surround sound to create balanced acoustics for all types of music.





## Canton Sound Tuning

Precise adjustment for all seating positions: The focus of the sound can be adjusted individually.



### Canton Noise Cancellation

The system dynamically balances out driving noise - wherever you happen to be travelling.



# Canton Equaliser

Crystal clear sound: The Canton Equaliser creates optimum acoustics for music, telephone and navigation



### KODIAQ

- 1 x center loudspeaker
- 2 x bass/midrange speaker
- 4 x tweeter
- 2 x bass speakers
- DSP amplifie

### KAROQ

1 x center loudspeake 2 x bass/midrange speaker 4 x tweeter subwoofe DSP amplifie





### SUPERB

- 1 x center loudspeak
- 2 x bass/midrange speake
- 4 x tweeter
- 2 x bass speakers
- 2 x midrange speakers subwoofer
- DSP amplifie



1 x center loudspeake 2 x bass/midrange speaker 4 x tweeter 2 x bass speaker subwoofe DSP amplifie







# **NEW: THE CANTON** LISTENING ROOMS!

Whether you're interested in freestanding loudspeakers, home cinema systems or smart sound solutions – ultimately you have to be convinced by the sound. So we invite you to see and hear all our current loudspeakers live – in our new listening rooms at Weilrod in the Taunus Mountains, around 40 minutes' drive from Frankfurt am Main.

The acoustically optimized rooms – one for stereo setups, one for home cinema – are equipped with high quality electronics and first rate amplifiers: the perfect way to listen and objectively compare your chosen loudspeakers as you relax with a cup of coffee. One of our staff members will personally guide you through the various products and answer any questions you may have.

www.canton.de/en/showrooms or by phone at +49 (0) 6083 287 87. We look forward to welcoming you.





# WHERE TO FIND US

Canton Elektronik GmbH + Co. KG

Neugasse 21–23 61276 Weilrod Germany

Product advice: +49 (0) 6083 287 77 Service Hotline: +49 (0) 6083 287 87

Fax: +49 (0) 6083 287-50

E-Mail: info@canton.de

can be found on our website





